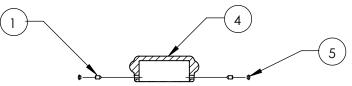
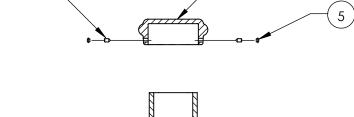
## <u>Type R - Removable Mount</u>

Series: Township

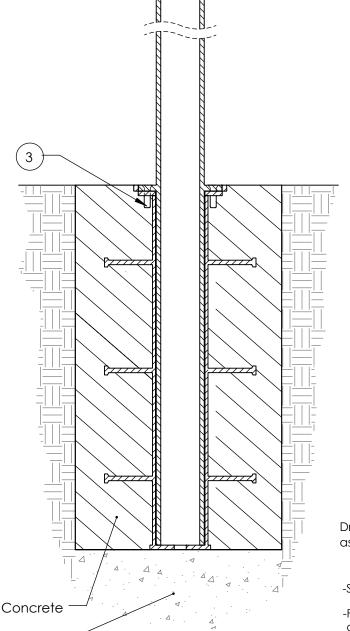




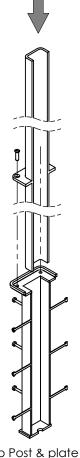




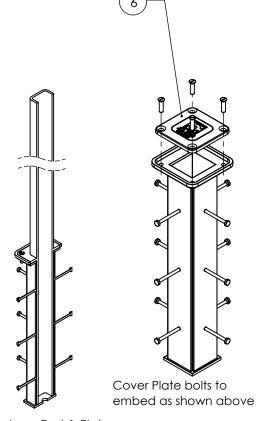
ITEM	QTY	PART	WEIGHT
1	2	3/8" S.S. cap set screws.	3.7 g. ea.
2	1	4" x 4" x 6' HSS tube steel bollard cover.	108 lbs.
3	4	5/8" x 4" Stainless steel anchor bolts.	3 lbs.
4	1	4"x4" cast Iron cap	6.6 lbs.
5	2	Plastic screw caps.	.18 g. ea.
6	1	6.9"x6.9"x.5" cover plate (4) holes	6 lbs.



Gravel







Bolt down Post & Plate assembly to embed

- -Stainless steel bollard mounts to embed by (4) 5/8" x 4" anchor bolts.
- -Footer detail is for reference only; proper footer construction depends on local soil conditions and engineering requirements.